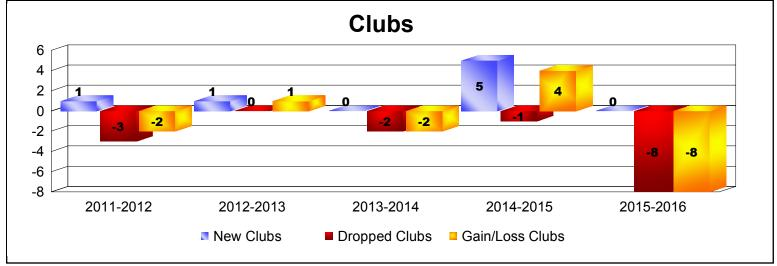
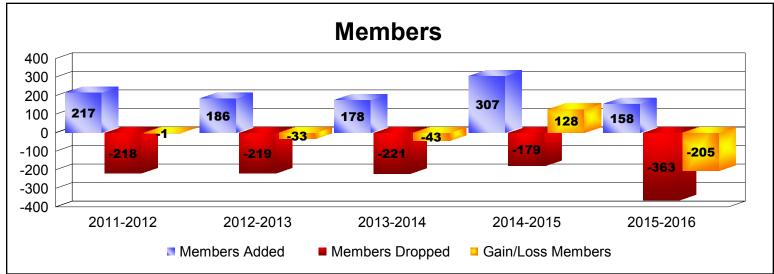
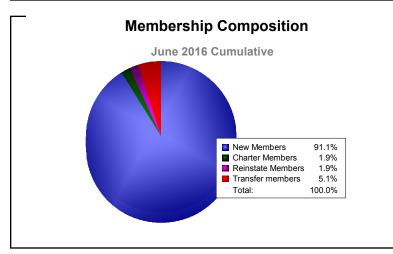
District LC 12

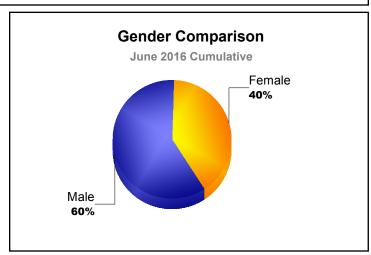
As of June 2016 Cumulative

Year	New Clubs	Dropped Clubs	Gain/ Loss Clubs	New Members	Charter Members	Reinstate Members	Transfer Members	Total Member Added	Total Members Dropped	Gain/ Loss Members
2011-2012	1	-3	-2	178	26	11	2	217	-218	-1
2012-2013	1	0	1	150	27	6	3	186	-219	-33
2013-2014	0	-2	-2	167	0	9	2	178	-221	-43
2014-2015	5	-1	4	180	120	5	2	307	-179	128
2015-2016	0	-8	-8	144	3	3	8	158	-363	-205
Average	1	-3	-1	164	35	7	3	209	-240	-31









MBR0065 Page 1 of 1 9/15/2016 10:44:06AM